PADLET

COLLABORATION THROUGH PADLET



Presented by
Mrs. V Padma Priya,
Nehru Fulbright Scholar,
Govt. Nehru Memorial High School,
Malakpet, Hyderabad, Telangana

PADLET

- •What is a Padlet?
- •What are the features of the Padlet?
- •How is it useful in the Teaching Learning Process?
- •How is it shared with the Students?
- •How is it useful to Students?

CEO of Padlet

- ➤ Nitesh Goel is the CEO and co-founder of the application Padlet, along with his childhood friend Pranav Piyush, he developed Padlet.
- ➤ Padlet's initial roots began as one of Nitesh's final year research projects in 2008.
- > Initially the site was named as 'Wallwisher'
- ➤ Over the years it has been developed as a creative and interactive tool that integrates pictures, videos, documents and weblink.

What is a Padlet?

- ➤ Padlet is the web application that allows users to post notes on a digital wall.
- It is an online virtual Bulletin board where students and teachers can collaborate, reflect, share links and pictures in a secure location.
- The Teachers can moderate posts, remove posts and manage the virtual board called Padlet.
- Collaboration happens in real-time, anyone can access it from anywhere as long as they have the link to the Padlet.

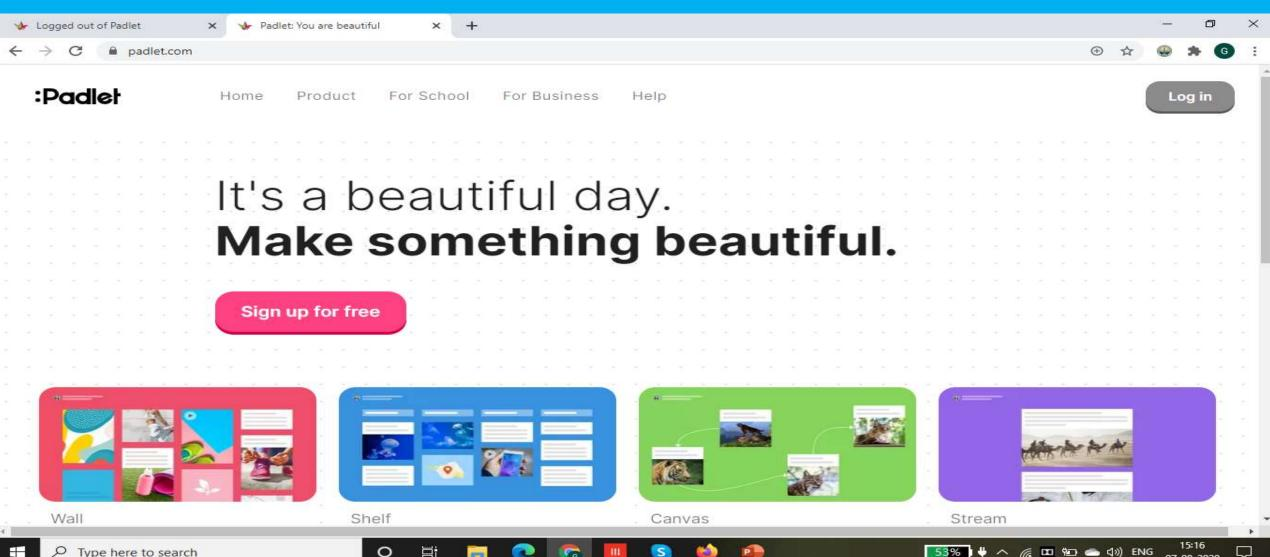
Padlet for Students

- Class Discussions, Book reviews etc.
- Group Projects
- Brainstorming and Sharing ideas.
- Showcase Students' Creativity.
- Collaborative Work

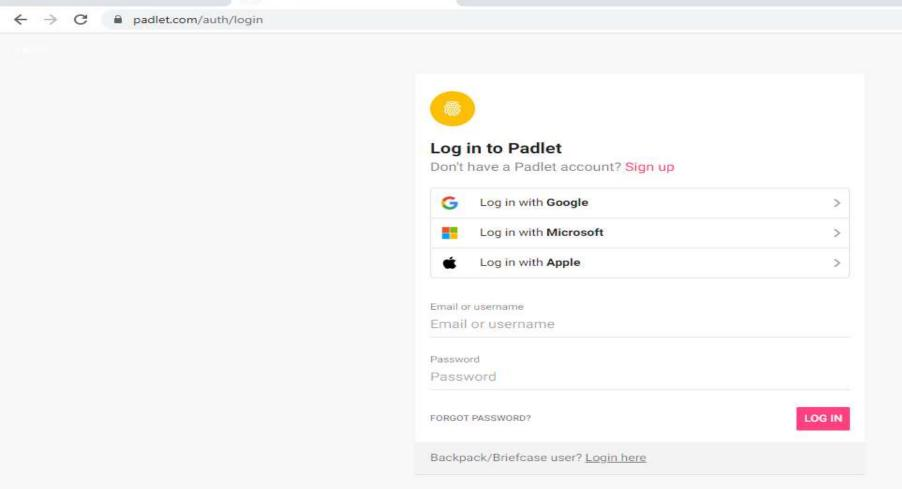
Templates in Padlet

- Wall
- Canvas
- Stream
- Grid
- Shelf
- Backchannel
- Map
- Timeline

Padlet Home page



LOGGING IN TO PADLET



+





◆ Logged out of Padlet



Log in to Padlet







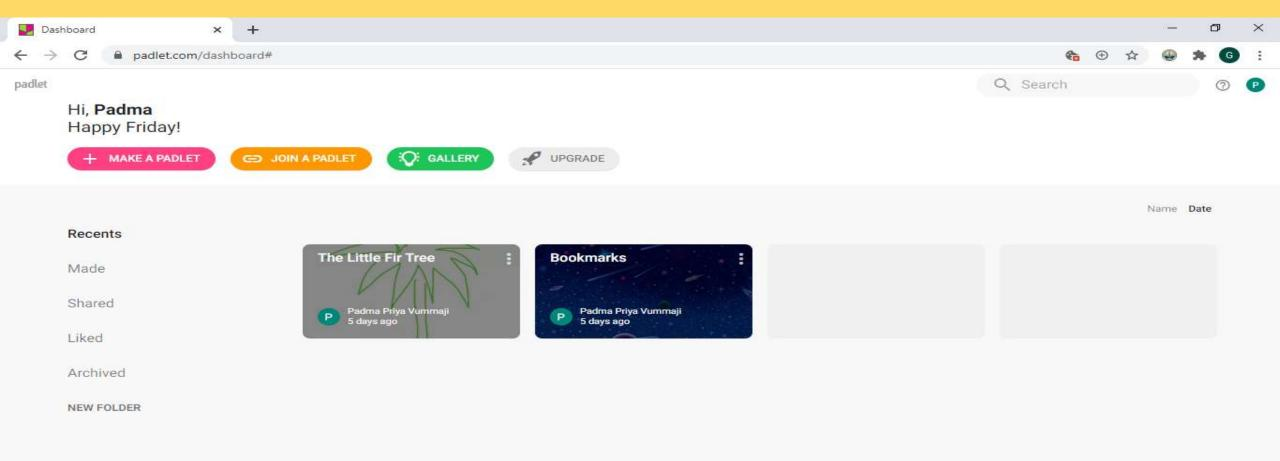




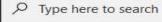




Dashboard



https://padlet.com/vummajipadmapriya40/Bookmarks























Thank You for your Participation

V Padma Priya,
Nehru-Fulbright Fellow,
School Assistant(maths),
Government Nehru Memorial High School,
Malakpet, Hyderabad, Telangana.